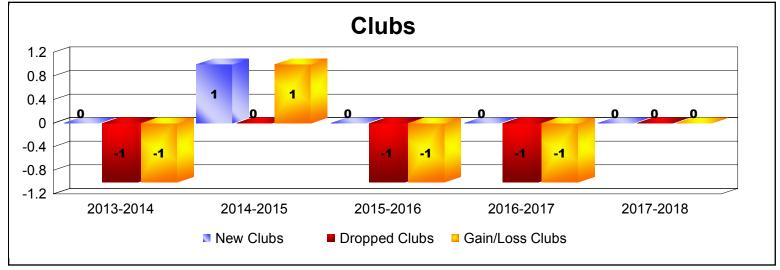
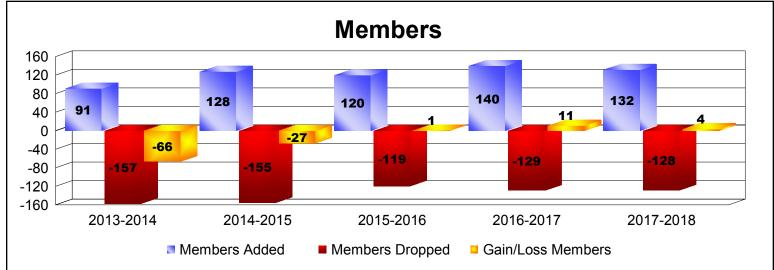
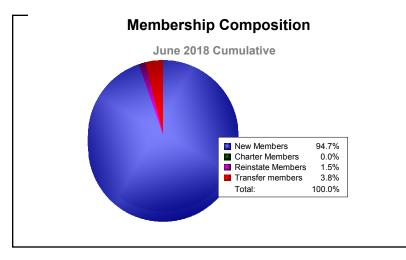
District A 2

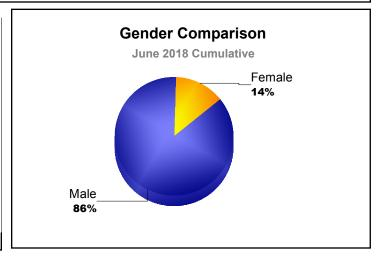
As of June 2018 Cumulative

| Year | New Clubs | Dropped Clubs | Gain/ Loss Clubs | New Members | Charter Members | Reinstate Members | Transfer Members | Total Member Added | Total Members Dropped | Gain/ Loss Members |
|-----------|--------------|------------------|------------------------|----------------|--------------------|----------------------|---------------------|--------------------------|-----------------------------|--------------------------|
| 2013-2014 | 0 | -1 | -1 | 74 | 0 | 6 | 11 | 91 | -157 | -66 |
| 2014-2015 | 1 | 0 | 1 | 97 | 22 | 3 | 6 | 128 | -155 | -27 |
| 2015-2016 | 0 | -1 | -1 | 105 | 1 | 2 | 12 | 120 | -119 | 1 |
| 2016-2017 | 0 | -1 | -1 | 122 | 1 | 6 | 11 | 140 | -129 | 11 |
| 2017-2018 | 0 | 0 | 0 | 125 | 0 | 2 | 5 | 132 | -128 | 4 |
| Average | 0 | -1 | 0 | 105 | 5 | 4 | 9 | 122 | -138 | -15 |









MBR0065 Page 1 of 1 8/27/2018 9:21:35AM